

Covenant of Mayors Assessment Report 2021

Paolo Bertoldi, Joint Research Centre

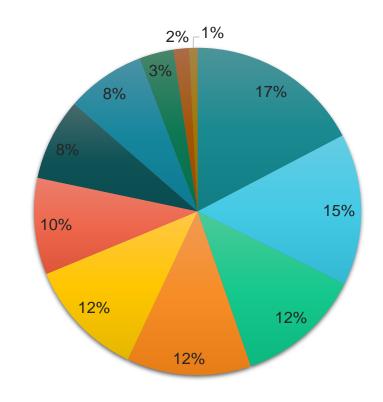


Adaptation Pillar in MyCovenant

- 3,942 signatories committed to adaptation (37% of CoM signatories)
 - 2,7% committed to adaptation only (Mayors Adapt), 98,3% committed to adaptation with the 2030 commitment
 - 3,515 expected action plans (81 coming from groups covering multiple signatories)
- 956 submitted adaptation action plans (27% of expected plans)
 - 852 (89%) action plans include a "Risk & Vulnerability Assessment"
 - 427 (45%) action plans include "Adaptation Goals"
 - 484 (51%) action plans include "Adaptation Actions"



RVA: Most reported Hazards



Wild firesExtreme heatDroughts & water scarcityStormsExtreme cold

■ Floods & sea level rise

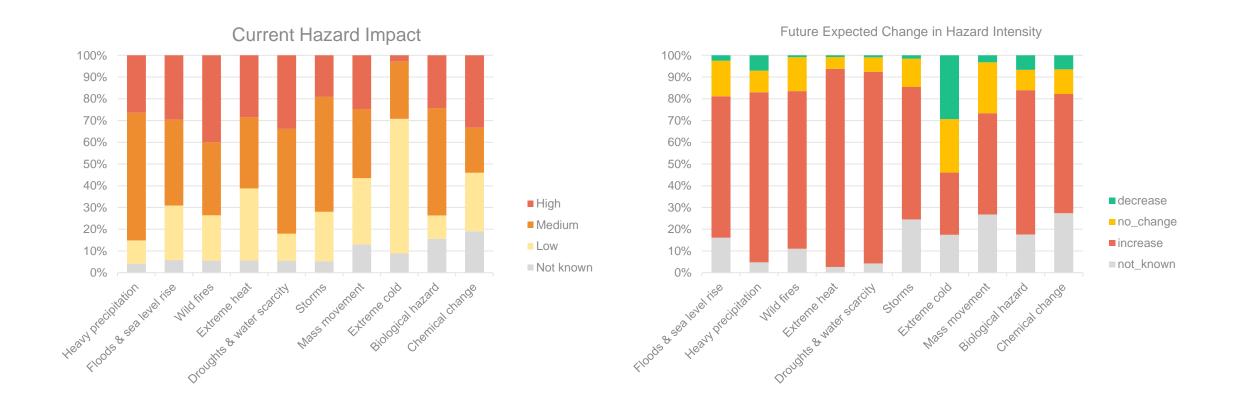
Heavy precipitation

- Mass movement
- Biological hazard
- Other
- Chemical change

- Most reported Climate Hazards are:
 - "Floods & Sea level rise" (17%), "Heavy precipitation" (15%), "Wild fires" (12%), "Extreme heat" (12%) and "Droughts & Water scarcity" (12%)



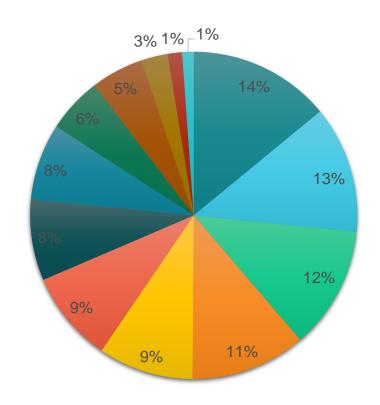
RVA: Most reported Hazards



- "Extreme cold" is reported with the current lowest impact, and is expected not to change or to decrease in intensity
- All the other climate hazards are showing predominantly high/medium impact and with expected increase in intensity



RVA: Most reported vulnerable Sectors

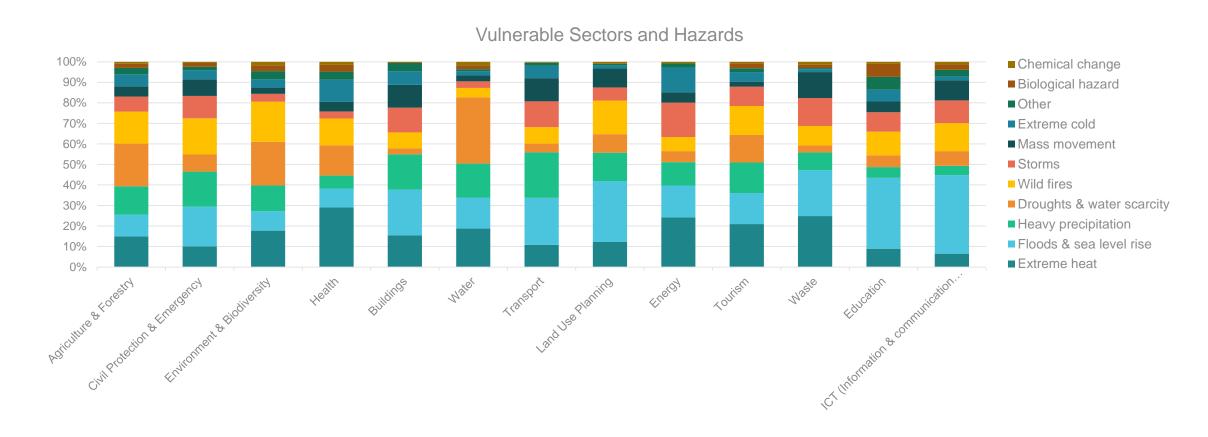


- Agriculture & Forestry
- Civil Protection & Emergency
- Environment & Biodiversity
- Health
- Buildings
- Water
- Transport
- Land Use Planning
- Energy
- Tourism
- Waste
- Education
- ICT (Information & communication technologies)
- (blank)

- Most reported vulnerable sectors are:
 - Agriculture & Forestry (14%), Civil protection & Emergency (13%), Environment & Biodiversity (12%)



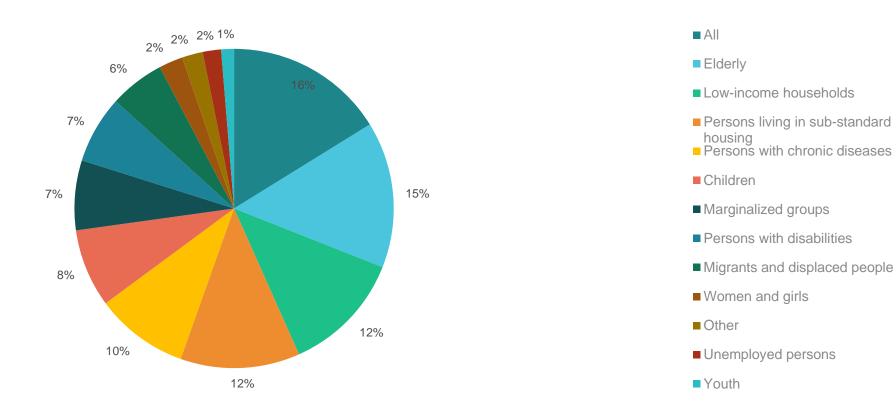
RVA: Sectors vulnerable to Hazards



- Agriculture & Forestry is reported as most vulnerable to "Droughts & Water scarcity"
- Civil protection & Emergency is reported as most vulnerable to "Floods & Sea level rise"
- Environment & Biodiversity is reported as most vulnerable to "Droughts & Water scarcity"



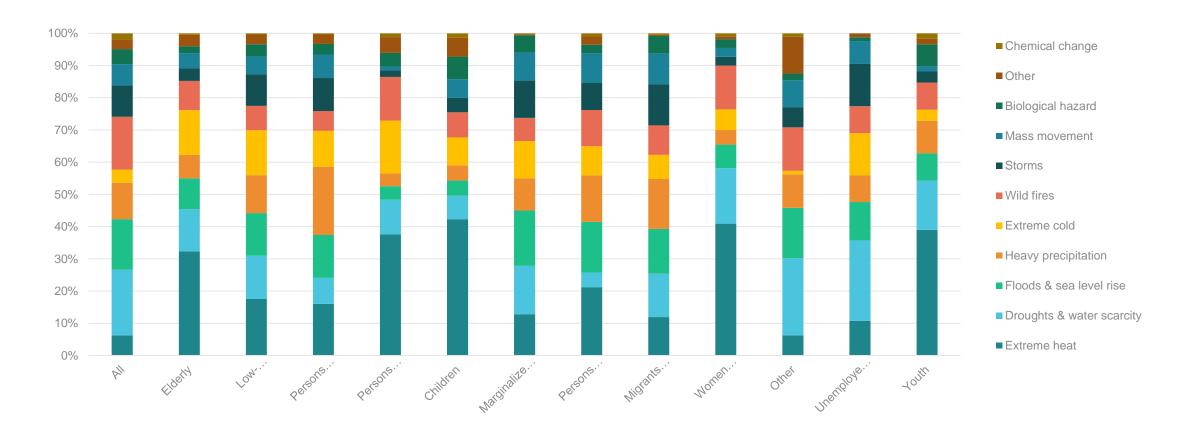
RVA: Most reported Vulnerable Population Groups



- Most reported vulnerable population groups:
 - All (16%), Elderly (15%), Low-income households (12%), Persons living in sub-standard housing (12%)



RVA4: Vulnerable Population Groups



- Elderly are reported as most vulnerable to "Extreme heat"
- Low-income households are reported as most vulnerable to "Extreme heat" and "Extreme cold"
- Persons living in sub-standard housing are reported as most vulnerable to "Heavy precipitation"

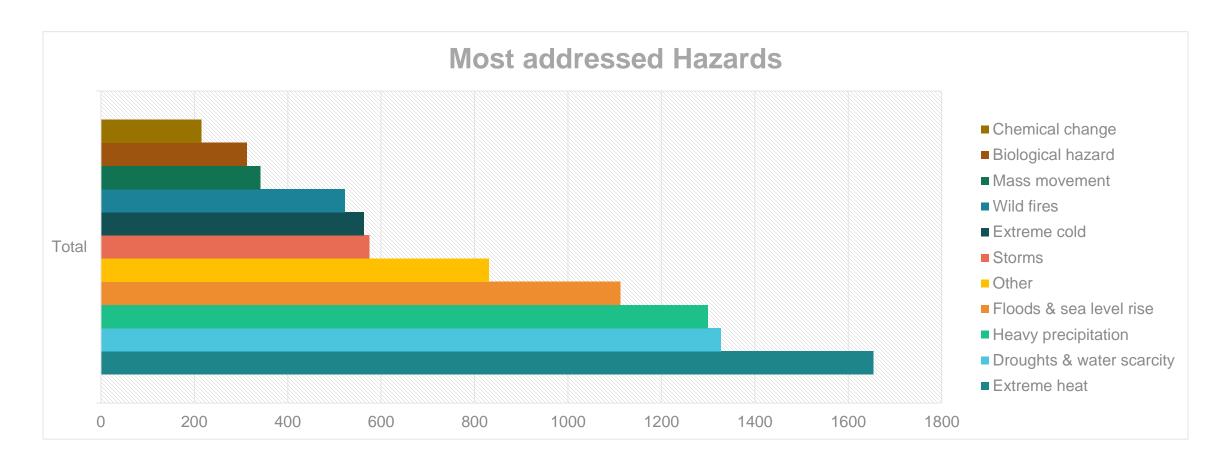


Adaptation Actions

- More than 10,000 detailed adaptation actions reported (from 854 action plans)
 - 16% are reported as "mitigation + adaptation" actions
- Adaptation actions reported:
 - Most addressed hazards are: "Extreme heat", "Droughts & Water scarcity", "Heavy precipitation"
 - Most targeted sectors are: "Water", "Environment & Biodiversity", "Buildings"
 - Most targeted population groups are: "All", "Children", "Elderly"
- 530 monitoring reports with information on adaptation
 - 5,535 (51%) adaptation actions reported as completed or ongoing

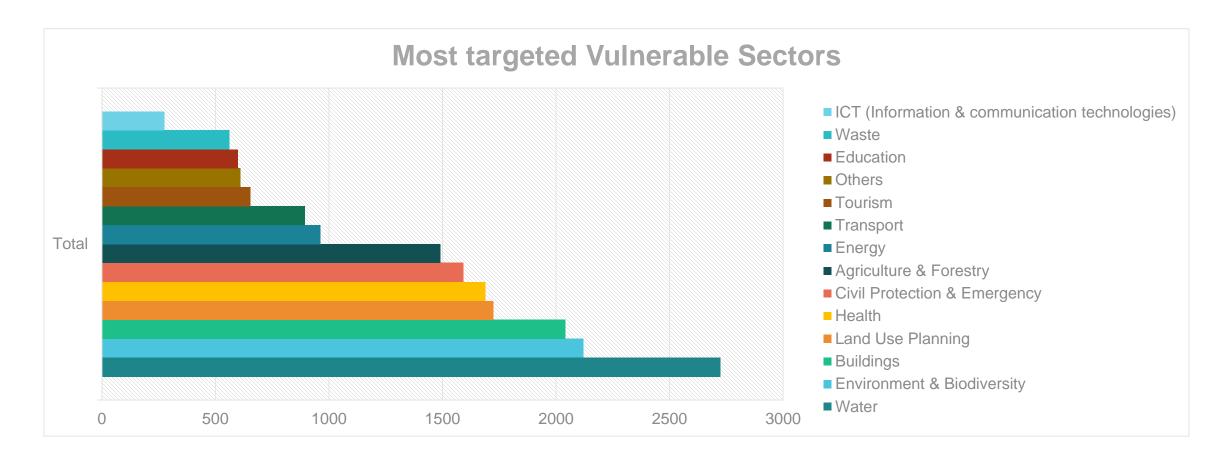


Adaptation Actions



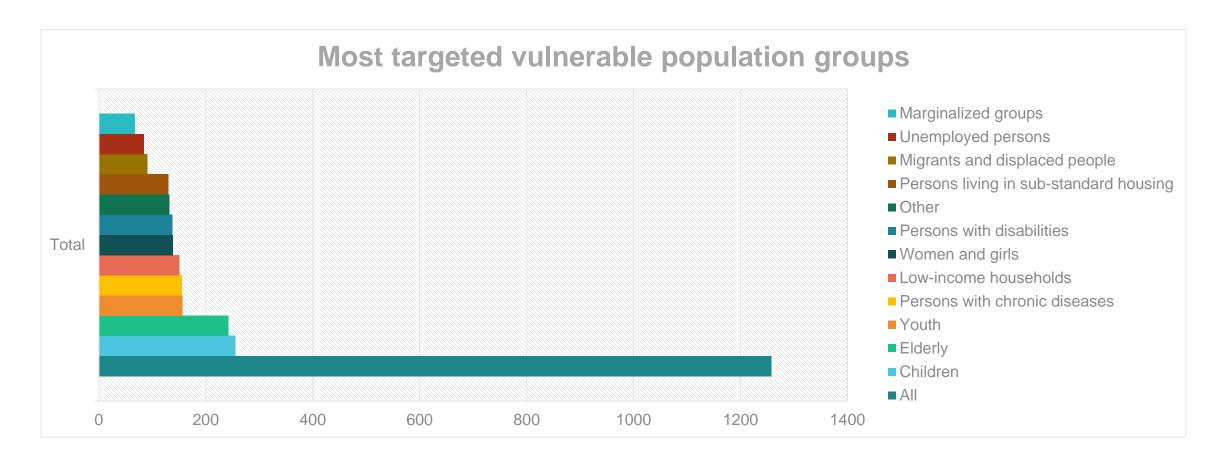


Adaptation Actions





Adaptation Actions/Policies





Thank you



© European Union 2020

Unless otherwise noted the reuse of this presentation is authorised under the <u>CC BY 4.0</u> license. For any use or reproduction of elements that are not owned by the EU, permission may need to be sought directly from the respective right holders.

